

## **REGULAR MEETING**

November 10, 2023 at 12:00 p.m.

**AGENDA** 

- 1. Call to Order
- 2. Roll Call
- 3. Approval of Agenda
- Approval of Minutes
   A. Minutes July 14, 2023 Meeting
- 5. Communications
  <u>A.</u> Wellhead Protection Plan EGLE approval
- 6. Requests for Payment
- 7. Requests for Purchase
- 8. Recommendations on Bids
- 9. New Business
  - A. Exterior cleaning of elevated tanks
  - B. Arcada area Groundwater level monitoring

### **10. Unfinished Business**

### 11. Reports

- A. Water Production Report
- B. Financial Statements through October 31, 2023
- C. SLWSR Construction Update

### 12. Appropriations

A. Approval and Ratification of Claims & Accounts

### 13. Public Comment

14. Adjournment

A regular meeting of the Gratiot Area Water Authority was held at the Alma Public Library and called to order at 12:18 p.m. by Chairman Kurt Giles. A quorum of the Authority Board was present.

### Roll Call

Authority Board members present: Kurt Giles, Aeric Ripley, Roxann Harrington, and Bill Leonard. Authority Board members absent: Jim Wheeler. Others present: Dave Ringle and Doug Sierakowski.

### Approval of Agenda

Motion by Authority Member Ripley, seconded by Authority Member Harrington, to approve the Agenda. Motion carried with a voice vote.

Aye:Giles, Ripley, Harrington, and Leonard.Nay:None.

Absent: Wheeler.

## Approval of Minutes

Motion by Authority Member Ripley, seconded by Authority Member Harrington, to approve the minutes of May 11, 2023. Motion carried with a voice vote.

Aye:Giles, Ripley, Harrington, and Leonard.Nay:None.Absent:Wheeler.

Communications Requests for Payment Requests for Purchase New Business

Unfinished Business

Chairman Giles offered discussion on the Fishbeck proposal for additional services to the conceptual design services for security upgrades at the water plant. Brief discussion followed.

Motion by Authority Member Harrington, seconded by Authority Member Ripley, to approve an additional service request for conceptual design services for security upgrades to the water plant. Motion carried with a voice vote.

Aye:	Giles, Ripley, Harrington, and Leonard
Nay:	None.
Absent:	Wheeler.

Reports

Chairman Giles offered discussion on the May and June Water Production Reports. Brief discussion followed.

Chairman Giles offered discussion on the Financial Statements through June 30, 2023. Brief discussion followed.

Chairman Giles offered discussion on the email update from John Willemin of Fishbeck, Thompson, Carr & Huber regarding the SLWSR project. Brief discussion followed.

Motion by Authority Member Ripley, seconded by Authority Member Harrington, to receive the May 2023 through June 2023 Water Production Reports, May 2023 through June 2023 Financial Statements, and SLWSR Construction Update. Motion carried with a voice vote.

Aye: Giles, Ripley, Harrington, and Leonard.

### Nay: None. Absent: Wheeler.

### **Appropriations**

Motion by Authority Member Harrington, seconded by Authority Member Ripley, to approve and ratify the claims and accounts for May 2023 through June 2023 in the amount of \$55,744.09 and \$167,692.54, respectively. Motion carried with a voice vote.

Aye:Giles, Ripley, Harrington, and Leonard.Nay:None.Absent:Wheeler.

Public Comment

Adjournment

Motion by Authority Member Harrington, seconded by Authority Member Ripley, to adjourn the meeting. Chairman Giles adjourned the meeting at 12:28 p.m.

Kim Fellows, Recording Secretary

Date of Approval



**GRETCHEN WHITMER** 

GOVERNOR

## STATE OF MICHIGAN DEPARTMENT OF ENVIRONMENT, GREAT LAKES, AND ENERGY

LANSING



PHILLIP D. ROOS DIRECTOR

September 18, 2023

**VIA EMAIL** 

Kurt Giles Gratiot Area Water Authority 300 Northmill St. Louis, Michigan 48880-1589

Dear Kurt Giles:

SUBJECT: Source Water Protection Plan – Gratiot Area Water Authority, WSSN 02836

Congratulations! The Gratiot Area Water Authority Source Water Protection Plan update is approved. The Michigan Department of Environment, Great Lakes, and Energy (EGLE), Drinking Water and Environmental Health Division (DWEHD) commends you on your efforts and encourages you to keep the program viable by updating it every six years or as changes occur within the source water protection program.

If you have any questions, comments, or need assistance implementing your program, you may contact me by telephone at 517-203-9631; email at BerndtJ1@Michigan.gov; or by mail at EGLE-DWEHD, Environmental Health Section, Source Water Unit.

Sincerely,

osm Bernet

Jason Berndt, Environmental Quality Specialist Source Water Unit Environmental Health Section Drinking Water and Environmental Health Division

jb/ms

cc: Jim Brode, P.E., Fleis & Vandenbrink Sara Pearson, EGLE Kurt Swendsen, EGLE



16240 National Parkway Lansing, MI 48906

## PROPOSAL AND CONTRACT AGREEMENT

This agreement between the GRATIOT AREA WATER AUTHORITY, 525 E. Superior St., Alma, MI 48801 (OWNER) and NELSON TANK ENGINEERING and CONSULTING, INC. (CONSULTANT) for consulting services on the WATER FILTRATION PLANT PRIMARY CLARIFIER (PROJECT) at ALMA, MI is as follows:

The OWNER agrees to engage the services of the CONSULTANT for services hereinafter set forth.

- A. CONSULTANT agrees to perform services as detailed in the attached Section I.
- B. OWNER agrees to pay CONSULTANT, for services rendered, the sum of Nineteen Thousand Five Hundred Dollars (<u>\$19,500</u>). Terms of Payment detailed in Section II.
- C. Additional services performed by CONSULTANT requested by the OWNER which are not within the proposed scope of services as defined in section I, shall be paid to the CONSULTANT in accordance with time and material fees per Section III plus reimbursable expenses.
- D. The OWNER and CONSULTANT agree to the conditions as set forth in the attached General Provisions of the agreement.

This contract format shall include this cover sheet, Sections I, II, III and General Conditions. Any changes in this CONTRACT shall be made by written addendum.

Debra Otberg		October 16, 2023
Proposed by CONSULTANT		Date
Contract Approved by CONSULTANT		Date
Contract Ammound by OWNED	$(T;t_1)$	Dete
Contract Approved by OWNER	(Title)	Date
Cosignature (If Required)	(Title)	Date

## **SECTION I**

## **Proposed Services and Responsibilities**

## Primary Clarifier Painting and Repair

## I. Preparation of Specifications and Contract Documents

- A. Scope of Services Performed by the Owner
  - 1. Provide a place for the bid opening.
  - 2. Preside over the Bid Opening and open the bids received.
  - 3. Review insurance certificate coverages.
  - 4. Review Payment, Performance and Maintenance Bonds.
- B. Scope of Services Performed by Consultant
  - 1. Prepare Contract Documents and Technical Specifications for project to include, but not limited to, the following:
    - a. Advertisement for Bids
    - b. Information for Bidders
    - c. General Conditions
    - d. Detailed Specifications
    - e. Inspection Form
    - f. Proposal Format
    - g. Contract Agreement
  - 2. Address all questions, written or verbal response, concerning the project that are submitted.
  - 3. Direct mail Advertisements to Contractors who have been prior approved as capable and conscientious.
  - 4. Assist in preparation of EGLE permit application.
  - 5. Send Specifications to selected appropriate Plan rooms.
  - 6. Review the bids submitted to the Owner and recommend award.
  - 7. Furnish Owner and Contractor Contract Documents to complete.
  - 8. Review Payment and Performance Bonds of selected Contractor and the Insurance Certificates. The Owner's Insurance Consultant and Attorney should also review.
  - 9. Furnish Owner with complete Notice to Proceed to sign and forward to the Contractor.

## **II. Project Administration**

- A. Attend and preside over preconstruction meeting.
- B. Review material submittals.
- C. Review claims and change order requests.
- D. Prepare change order documents if applicable.
- E. Issue inspection reports in PDF format.
- F. Review pay applications and prepare documents for signature.
- G. Review final submittal documents.

## **III. Critical Phase Inspection Services**

- A. Five visits to observe repairs for specification compliance. Weld repairs visually inspected for surface defects (i.e. undercut, reinforcement, underfill).
- B. Ten visits to review interior abrasive blast cleaning for thoroughness, surface profile, and compliance with specification, prior to application of the primer coat. Record and review all materials delivered to the site for specification compliance.
- C. One visit to review the interior primer coat for uniformity, coverage, and dry film thickness, prior to application of the intermediate coat.
- D. One visit to review the interior intermediate coat uniformity, coverage and dry film thickness prior to application of the topcoat.
- E. One visit to review the interior topcoat for uniformity, coverage and dry film thickness for compliance with specification. Conduct holiday test on submerged surfaces.
- F. Conduct follow-up holiday inspection on submerged surfaces. Prepare punch list.
- G. One visit to finalize the project, to review items in the contract specification for completion. To review the quality of workmanship for contract requirements.

## **IV. Miscellaneous Provisions**

- A. All documents produced by the Consultant under this agreement shall remain the property of the Consultant and may not be used by the Owner for any other endeavor without the written consent of the Consultant.
- B. Inspection reports shall detail work completed, report progress, provide test results and prepare punch list for incomplete work.
- C. Consultant shall provide review and recommendations for pay requests submitted by Contractor.
- D. Consultant shall provide only inspection visits as described above unless otherwise directed by Owner.
- E. Consultant shall endeavor to observe Contractor's corrections of deficiencies or punch list items concurrently with regularly scheduled inspection visits. Additional visits, beyond the final inspection, required observing Contractor's corrections of deficiencies or punch list items shall be assessed per Section II. Payment to the Contractor shall be reduced to cover the cost of additional inspection services when deemed appropriate.

## **SECTION II**

## **Proposed Service Fees**

## Primary Clarifier Painting and Repair

- 1. Payment for preparation of specifications and contract documents shall be the lump sum fee of \$3,400.
- 2. Payment for project administration shall be \$1,500 in accordance the following:

Precon meeting:		\$600
Project administration	6 hrs@\$150/hr	\$900

- 3. Payment for Inspection Services shall be \$14,600. Inspection fees shall be lump sum for each individual site visit. Payment shall be a \$730 per visit fee with 20 visits detailed in Section I.
- 4. Requests for Professional services not included in the original scope of work, Section I, shall be assessed at time and material fees per Section III.
- 5. Invoices shall include all work performed during the month. The invoice will start on the beginning of each month and will close on the end of each month. Partial payment requests may be allowed if approved by the Owner. Accounts unpaid 60 days after the invoice date may be subject to a monthly service charge of 1.5% (or the legal rate) on the unpaid balance. In the event any portion or all of an account remains unpaid 90 days after billing, the Owner shall pay all costs of collection, including reasonable attorney fees.

# Section III

## **Additional Service Fees**

## Labor Class

## PER HOUR

\$150.00
\$150.00
\$110.00
\$ 95.00
\$ 90.00
\$ 80.00
\$ 60.00
\$140.00

## **Expenses**

Mileage Commercial	\$1.00/mile
Mileage Truck	\$2.00/mile
Meals, Lodging	
Air Travel	
Car rental	Full size

## **Laboratory Testing**

TCLP (One metal)	\$	85.00
TCLP (Ten metals)	\$3	350.00
Background Soil (Total lead)		
Paint Sample (1 Metal).		
Paint Sample (2 Metal)		
Paint Sample (3 Metal)	5	70.00
Lead Detection		

## NELSON TANK ENGINEERING AND CONSULTING, INC. AGREEMENT

### **General Conditions**

(Owner Document)

### I. BASIC PROVISIONS

- A) The parties agree to deliver all executed documents upon signing of the Services Agreement.
- B) The Owner agrees to furnish Consultant with sufficient copies of all documentation necessary to contract for the work to be completed according to the Services Agreement.
- C) All times provided for in the Services Agreement shall commence upon the dates specified therein. Consultant shall commence work upon execution of the Services Agreement.
- D) Consultant shall verify all physical data, measurements and other information prior to the commencement of work and report any ambiguities, errors, conflicts or discrepancies to Owner. Consultant shall not be liable to the Owner for failure to report any such ambiguities, discrepancies, errors or conflicts unless Consultant knew or should have reasonably known of the same.
- E) Upon request and within a reasonable time of the execution of the Services Agreement, Consultant agrees to provide Owner with Certificates of Insurance or any other evidence of insurance as may be required. At this time, a preliminary conference with Owner shall be held if either party has unclarified questions or ambiguities with regard to the discharge of the Services Agreement.
- F) The parties intend that the Services Agreement along with all collateral documents thereto including this Schedule of General Provisions shall constitute all of the contract documents between the parties for the services to be rendered. It is the intention of the parties to adopt all business practices, trade customs and technical definitions as used in the construction industry pertaining to facilities in the interpretation of the Agreement. All ambiguities raised by either party to the Agreement shall be subject to interpretation in writing agreed to by the parties or as settled by mediation as provided herein.
- G) The Agreement and all collateral documents may be amended, supplemented, revised or deleted only by written document entered into by the parties which will include change orders as provided herein.

## II. MATTERS PERTAINING TO THE AVAILABILITY OF OWNER'S FACILITIES

- A) The Owner shall furnish Consultant with unencumbered access to the facility as described in the Services Agreement along with all documentation deemed reasonably necessary by the Consultant as a condition precedent for the performance of Consultant's services.
- B) The Consultant may rely upon the technical information and physical data provided by the Owner with regard to the specifications, characteristics, dimensions and condition of the facility and other assets upon which the Consultant has been retained to work.
- C) Consultant may rely upon the technical information provided by the Owner in performing its services and shall not be responsible for errors based upon incomplete or erroneous data supplied by the Owner. If Consultant discovers any defects in the performance of services contracted for by the Services Agreement, Owner agrees to issue any necessary change orders providing for such additional work as necessary to correct the defect in question and to authorize payment for any and all additional services or material required by the Consultant to complete Consultant's services.
- D) Defects undiscovered by Consultant when estimating the work to be done under the Services Agreement, shall be called to the Owner's notice immediately upon discovery. Owner shall be responsible for the safety and protection of the Consultant with regard to any such unsafe conditions that exist with regard to the facility.

## **III. INSURANCE**

- A) Consultant shall purchase and maintain such liability and other insurance as is appropriate for the services being rendered and furnished and will provide protection from claims which may arise out of Consultant's performance and furnishing of services and Consultant's other obligations under the Services Agreement whether to be performed by Consultant, subcontractor, or supplier or by anyone directly or indirectly contracted for or employed by them.
- B) Owner shall purchase and maintain such property, liability and other insurance as appropriate for risks attendant to the property upon which Consultant shall perform services and Owner shall make available for Consultant's

inspection Certificates evidencing such coverage extending to Consultant, subcontractors and suppliers and include coverage for the respective officers and employees of such parties.

- C) All insurance coverages required by these general conditions shall be for not less than limits of liability required by the Services Agreement or the laws and regulations of the State of Michigan or the federal government. All insurance contracts identified to this Agreement shall contain provisions or endorsements that coverage shall not be canceled, materially changed or renewal refused without at least thirty (30) days prior written notice to the Owner and Consultant and to any other insured to whom a Certificate of Insurance has been issued.
- D) The Owner and Consultant intend that all policies purchased in accordance with this Article III will endeavor to protect the Owner, Consultant, subcontractors and suppliers and all other persons listed as additional insureds and will provide primary coverage for losses and damages. Any such policy purchased in accordance with this Agreement shall contain provisions to the effect that in the event of payment of any loss or damage, the insurers will have no rights of recovery against any of the insureds or additional insureds thereunder. Additionally, the Owner waives all rights against the Consultant, subcontractors, consultants and the officers, Directors, employees and agents of any of them for any loss due to business interruption, loss of use or other consequential loss extending beyond direct physical loss or damage to the Owner's property caused by or arising out of fire or other peril, whether or not insured by Owner, and loss or damage to the completed project or part thereof caused by or arising out of or resulting from fire or other insured peril covered by any property insurance maintained on the project by Owner and any policy issued in accordance with the terms of this Agreement shall contain provisions to the effect that in the event of any loss, damage or consequential loss, the insurers will have no rights of recovery against any contractor, subcontractor, consultant and the officers, Directors, employees or agents of any of them.

#### **IV. CONSULTANT'S RESPONSIBILITIES**

- A) Consultant shall perform the services in a manner consistent with that degree of care and skill ordinarily exercised by members of the same profession to perform in accordance with the Services Agreement. Consultant shall be solely responsible for the means, methods, techniques, materials used, and procedures applied in fulfilling its services and shall be solely responsible for the appointment of individuals responsible for the performance of the services contracted for by the Services Agreement.
- B) Unless specified elsewhere to the contrary, Consultant shall furnish, be compensated for, and assume all responsibility for all materials, equipment, labor, transportation, equipment and other facilities necessary for the furnishing, performing, testing and completion of the services contracted for by the Services Agreement.
- C) Consultant shall adhere to the time schedule for completion of the Services Agreement advising Owner of any alterations necessary in the performance of such schedule and procure the Owner's written agreement, which shall not be unreasonably withheld with regard to any such changes.
- D) If, during the course of providing services in accordance with this Services Agreement, Consultant determines that other or equal material or procedures will accomplish the work contracted for by this Agreement, Consultant shall notify the Owner or its appropriate representatives following established change order procedures, if appropriate, and such substitution shall be approved by the Owner's representative unless clear and convincing evidence is shown that the Consultant's basis for substitution is wrong. In such case, if the Consultant continues to adhere to it's decision with regard to the above mentioned substitution and the Owner's representative refuses to approve a change order for the same, if necessary, Consultant may seek alternative dispute resolution of the issue as provided herein by mediation if the same will not substantially protract the time necessary for the completion of the rendition of services.
- E) If, in the performance of Consultant's services, other subcontractors or suppliers must be utilized, Consultant shall provide Owner with the identity of any proposed subcontractor or supplier. Consultant refuses to deal with any subcontractor or supplier against whom the Owner has made reasonable objection. If such subcontractor or supplier is rejected by the Owner and Consultant has made diligent inquiry as to an acceptable substitute but is unable to substitute for the objected subcontractor or supplier. Owner agrees to adjust the contract price as necessary for the hiring of replacement subcontractor or supplier.
- F) Owner with Consultant's assistance, shall obtain and pay for all permits and licenses, other governmental charges and inspection fees necessary for the completion of the services contracted for by this Services Agreement. This provision shall not be applied to relieve owner of its obligation for the payment of any costs the Owner has assumed by the Services Agreement.
- G) Consultant shall give notices and comply with laws and regulations concerning the performance of services contracted for by this Service Agreement. If Consultant knows the performance of services shall be in violation of law or regulation, the Consultant shall bear all claims, costs, losses and damages caused by Consultant's actions. Otherwise, Owner shall be responsible for any and all costs, claims, losses or other obligations arising from the inspection, ownership and maintenance of the facility.
- H) It shall be Consultant's responsibility to confine its activities to the premises on which the inspection services are rendered. After the rendition of services, Consultant agrees to remove all of its tools, appliances,

equipment, machinery and surplus materials. The site shall be left clean and ready for use by the Owner after the completion of the rendition of services contracted for by the Services Agreement.

- Consultant agrees that if any dispute should arise under the terms of this Services Agreement which is submitted to mediation, Consultant shall carry on with the rendition of services and adhere to the time schedule established for the completion of performance of services during all disputes or disagreements with the Owner. No services shall be delayed or postponed pending resolution of any dispute or disagreement except as otherwise permitted in accordance with these general conditions or as agreed to in writing with the Owner.
- J) Consultant agrees to indemnify and hold harmless Owner and it's officials, officers, Directors and employees to the fullest extent permitted by law from and against claims, costs, losses and damages (including reasonable legal fees and charges of other professional and all other dispute resolution costs) caused by or arising out of or resulting from the performance of the services rendered by Consultant incident to this Services Agreement provided that any such claim, cost, loss or damage is attributable to the negligent act, error or omission of the Consultant, subcontractor or supplier; provided, comparative negligence shall be taken into account in measuring Consultant's liability for damages hereunder.

### V. OWNER'S RESPONSIBILITIES

- A) The Owner shall not supervise, direct or have control or authority over nor be responsible for Consultant's means, methods, techniques, or procedures of rendering services or for the safety precautions and programs incident thereto or for any failure of the Consultant to comply with laws and regulations applicable to the furnishing of performance of the services contracted for by this Services Agreement. Owner will not be responsible for Consultant's failure to perform or furnish the services in accordance with this Services Agreement. The Owner shall be responsible for providing a safe and hazard-free site upon which Consultant may perform its services.
- B) Owner represents that the authorized governing authorities of Owner have taken all steps necessary to approve the Services Agreement and to furnish Consultant with reasonable evidence of financial responsibility for the satisfaction of its payment obligation under the Services Agreement and that Consultant shall be paid in full for the rendition of services in accordance with the terms of the Services Agreement.
- C) Owner shall take no action to impede Consultant's rendition of services in accordance with this Services Agreement and has taken all steps necessary to coordinate the services and work performed on the site so as to not impair Consultant's ability to render services. To this end, Owner has designated its representative in dealing with Consultant who has full and complete authority to bind and represent the Owner with regard to any and all decisions necessary in the fulfillment of the Services Agreement. If no such representative has been designated, the designated representative of the Owner shall be any of its officers or its chief elected official.

### VI. CHANGES IN WORK

- A) Within the parameters of services to be rendered by Consultant, Owner may, at any time or from time to time, order additions, deletions or revisions to the services to be rendered by Consultant; provided, Owner and Consultant have agreed to compensation for the same.
- B) Such additions, deletions or revisions will be authorized by written amendment or change order signed by the Owner's representative and acknowledged in writing by the Consultant. Upon receipt of any such acknowledged change order, Consultant shall promptly proceed with the services involved which will be performed under the applicable conditions of the contract documents except as amended.
- C) If the Owner and Consultant are unable to agree as to the extent, if any, of an adjustment in the contract price or an adjustment of the contract terms, allowed as a result of a change order or otherwise, Consultant agrees to continue and the Owner agrees to abide by the terms of the contract provided the parties mutually agree to submit the disagreement to mediation as provided for herein.

### VII. PAYMENTS TO CONSULTANT AND COMPLETION

- A) Consultant shall be paid in accordance with the provisions of Section II of the Services Agreement provided that if there is a dispute as to the services rendered, Owner shall pay for all services rendered for which objection may not be reasonably made and provide Consultant with an accounting of those services performed for which objection is made and the basis therefore.
- B) Such dispute shall be submitted to mediation if the parties cannot otherwise agree to its disposition.
- C) Consultant acknowledges that title to all materials and equipment covered by any payment from Owner to Consultant whether incorporated in the services rendered or not will pass to the Owner no later than the time of payment as specified in Section II of the Services Agreement free and clear of all liens.

#### VIII. TERMINATION OR SUSPENSION OF SERVICES

- A) The Owner may suspend services by the Consultant at any time and without cause provided Consultant has been paid to date for services rendered under the Services Agreement. Any resumption of services authorized by the Owner shall only be in accordance with terms, conditions and contract price as agreeable by Consultant.
- B) Consultant may cease rendering services under this Services Agreement if, through no act or fault of the Consultant, the performance of services under the Agreement has been materially impaired in which case Consultant may refrain from rendering additional services until satisfactory payment for services rendered and to be rendered has been made by the Owner and the impairment has been corrected.
- C) If, prior to the rendition of services under the Services Agreement, conditions materially change through the application of force majeure, the Consultant's obligation for the performance of services by the Owner's obligation for the payment for same may be excused.

### **IX. DISPUTE RESOLUTION**

A) The Owner and Consultant agree that should any dispute arise between them with regard to any term and/or condition of the Services Agreement, the parties mutually consent to mediation.

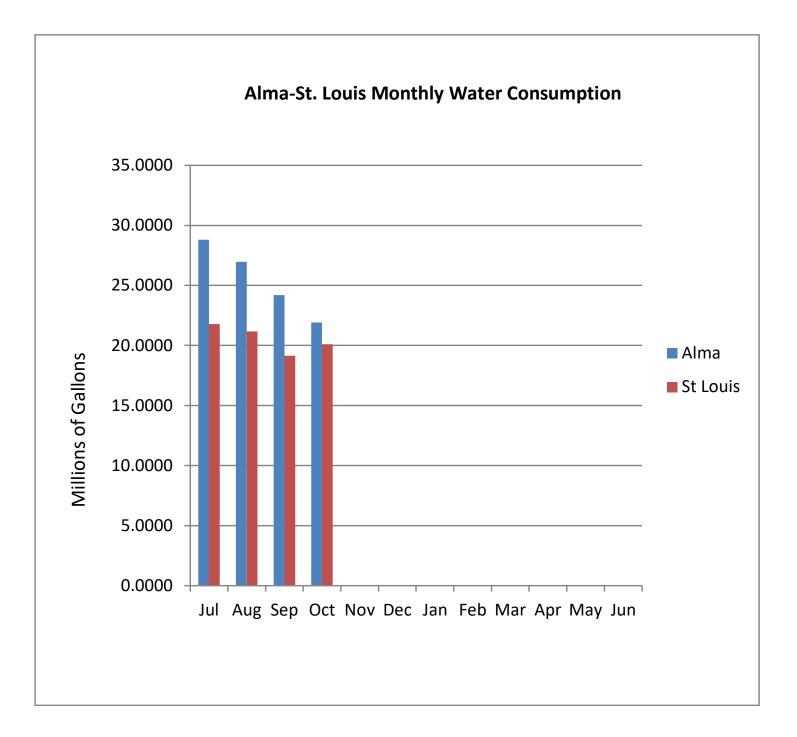
### X. MISCELLANEOUS

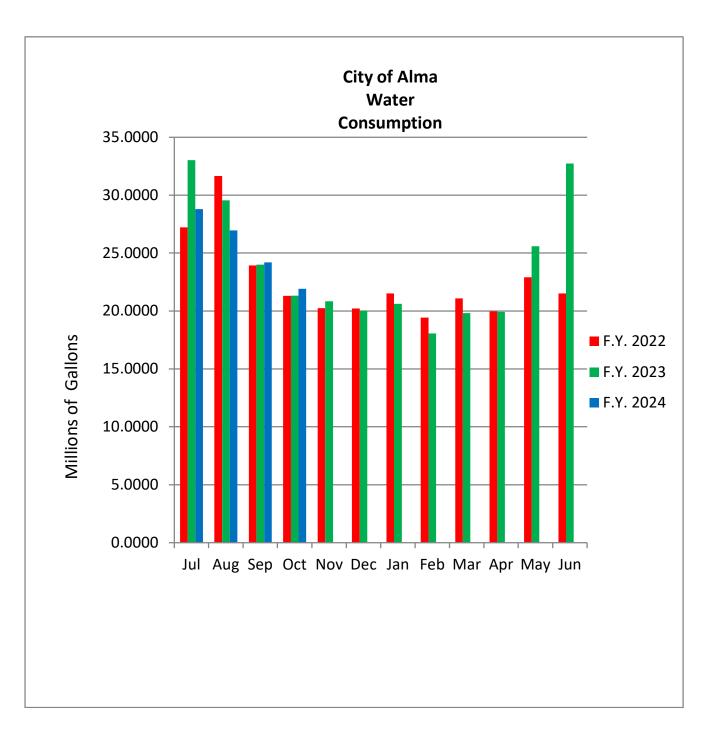
- A) The Services Agreement shall be binding upon and inure to the benefit of the successors, representatives and assigns of the parties hereto; provided, that due to the personal services nature of the Agreement, it shall not be subject to assignment by the Consultant.
- B) Any notice required in accordance with the terms of this Agreement shall be effective and binding if made to the parties at their last business address known to the giver of the notice.
- C) The duties and obligations imposed by these general conditions and the rights and remedies available hereunder to the parties hereto, are not to be construed in any way as a limitation of any rights and remedies available to any or all of them which are otherwise imposed or available by law or regulation.

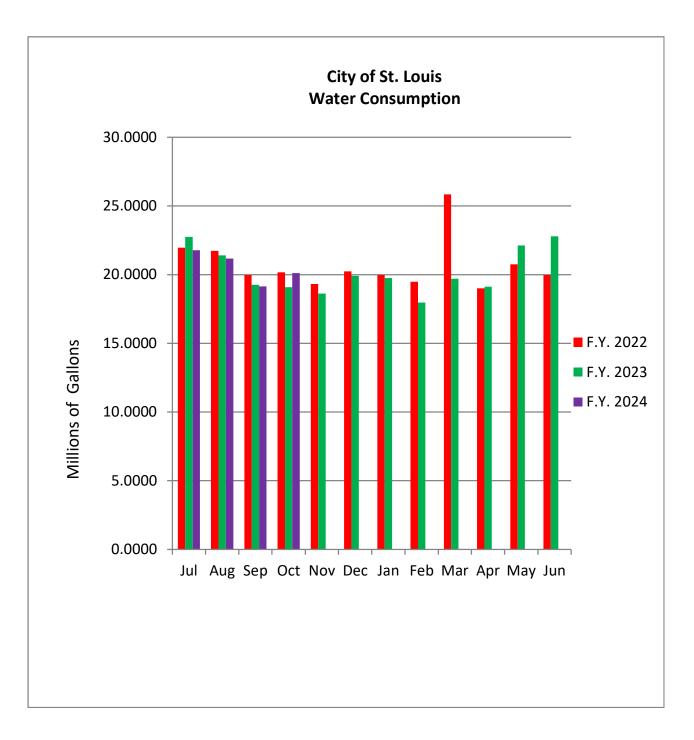
## XI. SAFETY

- A) Neither the professional activities of the Consultant, nor the presence of the Consultant or its employees and subconsultants at the construction site, shall relieve the General Contractor of its obligations, duties and responsibilities including, but not limited to, construction means, methods, sequence, techniques or procedures necessary for performing, superintending and coordinating the Work in accordance the contract documents and any health or safety precautions required by any regulatory agencies.
- B) The Consultant and its personnel have no authority to exercise any control over the Contractor or its employees in connection with their work or any health and safety programs or procedures.
- C) The Owner agrees that the General Contractor shall be solely responsible for jobsite safety, and warrants that this intent shall be carried out in the Owner's contract with the General Contractor.

		GAWA Water Production/Consumption Records - F.Y. 2024								
	Water	Authority Plan	t Pro	duction	St. Louis	s Water Cons	Alma Water Consumption			
	Water	Internal		Water	Meter No. 1	Meter No. 2	Total			
	Pumpage	Consumption		Production	(MG)	(MG)	Consumption			
	(MG)	(MG)		(MG)	Cheesman	Michigan	(MG)	Total Consumption (MG)		
Jul	53.546	2.981		50.565400	12.2823	9.4952	21.7775	28.7879		
Aug	51.069	2.945		48.124400	11.5511	9.6165	21.1676	26.9568		
Sep	46.118	2.780		43.337600	9.5823	9.5638	19.1462	24.1914		
Oct	44.364	2.339		42.025300	9.4020	10.7029	20.1049	21.9204		
Νον		0.000					0.0000	0.0000		
Dec		0.000					0.0000	0.0000		
Jan		0.000					0.0000	0.0000		
Feb		0.000					0.0000	0.0000		
Mar		0.000					0.0000	0.0000		
Apr		0.000					0.0000	0.0000		
Мау		0.000					0.0000	0.0000		
Jun		0.000					0.0000	0.0000		
Total Year to Date	195.097	11.044		184.052700	42.8177	39.3784	82.1962	101.8565		
Avg. Monthly (MG)		46.01				20.549		25.464		
Percent of Consumption		100.00%				44.66%		55.34%		







Fund 597 GRATIOT AREA WATER AUTHORITY

GL Number	Description	PERIOD ENDED 07/31/2022	PERIOD ENDED 07/31/2023
*** Assets ***			
ASSETS			
597.000.000.001.001	OPERATING CASH - (COM)	427,250.41	690,617.88
597.000.000.040.001 597.000.000.110.000	MISC ACCOUNTS RECEIVABLE - MR/YE INVENTORY	114,797.35 21,798.48	72,531.94 21,798.48
597.000.000.123.000	PREPAID EXPENSES	0.00	6,050.00
597.000.000.194.000	ADVANCE TO ALMA	40,000.00	40,000.00
ASSETS		603,846.24	830,998.30
REPLACEMENT RESE			
597.000.000.002.000 597.000.000.017.000	SAVINGS-EQUIP REPLACEMENT (COM) INVEST-MICLASS-EQUIP REPLACEMENT	261,302.84 3,082,427.41	35,302.84 3,817,009.57
REPLACEME	~ NT RESERVES	3,343,730.25	3,852,312.41
FIXED ASSETS			
597.000.000.130.000	LAND	280,175.87	280,175.87
597.000.000.132.000	LAND IMPROVEMENTS	647,635.74	647,635.74
97.000.000.133.000	ACCUM. DEPR LAND IMPROVEMENTS	(152,558.60)	(152,558.60)
97.000.000.136.000	BUILDINGS + ADDITIONS/IMPROVEMENTS	15,476,983.65	15,476,983.65
597.000.000.137.000 597.000.000.140.000	ACCMU DEPRECIATION - BUILDING MACHINERY & EQUIPMENT	(3,868,711.97) 3,232,880.42	(3,868,711.97) 3,232,880.42
597.000.000.141.000	ACCUM DEPREC - MACHINERY & EQUIPMENT	(1,987,527.72)	(1,987,527.72)
597.000.000.152.000	WATER SYSTEM	6,621,170.16	6,621,170.16
597.000.000.153.000	ACCUM DEPR - WATER SYSTEM	(857,753.61)	(857,753.61)
FIXED ASS	ETS	19,392,293.94	19,392,293.94
Total Ass	ets	23,339,870.43	24,075,604.65
*** Liabilities	* * *		
LIABILITIES 597.000.000.202.000	ACCOUNTS PAYABLE	56,900.92	(2,002.50)
LIABILITI		56,900.92	(2,002.50)
LIABILII	LS	56,900.92	(2,002.50)
Total Lia	bilities	56,900.92	(2,002.50)
*** Fund Balance	***		
RETAINED EARNING			
597.000.000.391.000	NP-INVESTMENT IN CAPITAL ASSETS	19,392,293.94	19,392,293.94
97.000.000.399.000	NET POSITION- UNRESTRICTED	3,782,995.62	3,782,995.62
RETAINED	EARNINGS	23,175,289.56	23,175,289.56
Total Fun	d Balance	23,175,289.56	23,175,289.56
Beginning	Fund Balance	23,175,289.56	23,175,289.56
	venues VS Expenditures - 22-23		903,501.76
*22-23 En		23,175,289.56	
	d FB/23-24 Beg FB		
Net of Re	venues VS Expenditures - Current Year	107,679.95	(1,184.17)
Net of Re Ending Fu	· · · · · · · · · · · · · · · · · · ·		(1,184.17) 24,078,791.32 24,075,604.65

\* Year Not Closed

Page: 1/2

#### PERIOD ENDING 07/31/2023

#### GRATIOT AREA WATER AUTHORITY

MONTHLY STATEMENTS ARE CASH BASIS

	MON	MONTHLY STATEMENTS ARE CASH BASIS							
GL NUMBER	DESCRIPTION	2023-24 Amended budget	YTD BALANCE 07/31/2023	ACTIVITY FOR MONTH 07/31/23	AVAILABLE BALANCE	% BDGT USED	END BALANCE 06/30/2023		
Fund 597 - GRATIOT ARE.	A WATER AUTHORITY								
Revenues									
Dept 536.000 - WATER S	YSTEM OPERATIONS & MAINTENANCE								
597.536.000.540.000	STATE GRANT	12,500.00	0.00	0.00	12,500.00	0.00	5,375.00		
597.536.000.626.000	CHARGE FOR SERVICES	17,000.00	0.00	0.00	17,000.00	0.00	20,220.00		
597.536.000.642.000	BULK WATER SALES	1,781,040.00	0.00	0.00	1,781,040.00	0.00	1,647,311.65		
597.536.000.642.001	NONMETERED WATER SALES	4,000.00	0.00	0.00	4,000.00	0.00	5,617.00		
597.536.000.665.000 597.536.000.684.000	INTEREST REVENUE MISCELLANEOUS REVENUE	100,000.00 0.00	0.00 0.00	0.00 0.00	100,000.00 0.00	0.00 0.00	149,276.56 4,080.48		
337.330.000.004.000	MISCELLANEOUS REVENUE	0.00	0.00	0.00	0.00	0.00	4,000.40		
Total Dept 536.000 - W.	ATER SYSTEM OPERATIONS & MAINTENANCE	1,914,540.00	0.00	0.00	1,914,540.00	0.00	1,831,880.69		
Dept 998.000 - EQUITY	Ͳϼϫͷϛϫϫͻ								
597.998.000.581.000	MEMBER CONTRIBUTIONS - CAPITAL	3,000,000.00	0.00	0.00	3,000,000.00	0.00	0.00		
		-,,			-,,				
Total Dept 998.000 - E	QUITY TRANSFER	3,000,000.00	0.00	0.00	3,000,000.00	0.00	0.00		
TOTAL REVENUES	-	4,914,540.00	0.00	0.00	4,914,540.00	0.00	1,831,880.69		
Expenditures	VOREM ODEDARTONO C MAINTENNANCE								
597.536.000.750.000	YSTEM OPERATIONS & MAINTENANCE MATERIALS & SUPPLIES	41,700.00	0.00	0.00	41,700.00	0.00	41 600 06		
597.536.000.750.001	SUPPLIES - CHEMICALS	398,022.00	0.00	0.00	398,022.00	0.00	41,608.06 239,132.22		
597.536.000.750.002	SUPPLIES - FUEL	500.00	0.00	0.00	500.00	0.00	492.08		
597.536.000.750.003	SUPPLIES - TOOLS & SMALL EQUIPMENT	3,000.00	0.00	0.00	3,000.00	0.00	1,935.05		
597.536.000.801.000	PROFESSIONAL & CONTRACTED SERVICES	15,000.00	0.00	0.00	15,000.00	0.00	14,100.95		
597.536.000.801.000.80	01 PROF & CONT SVS - WELLHEAD PROTECTION	12,500.00	0.00	0.00	12,500.00	0.00	12,250.00		
597.536.000.801.001	CONTRACT SVS - ALMA WATER DEPT PERSONI	379,100.00	0.00	0.00	379,100.00	0.00	315,377.49		
597.536.000.801.002	CONTRACTED SVS - PW PERSONNEL	14,640.00	0.00	0.00	14,640.00	0.00	12,526.53		
597.536.000.850.000	TECHNOLOGY AND COMMUNICATIONS	2,625.00	0.00	0.00	2,625.00	0.00	1,300.87		
597.536.000.920.000	UTILITIES	224,700.00	0.00	0.00	224,700.00	0.00	242,829.79		
597.536.000.930.000	REPAIRS & MAINTENANCE	30,000.00 15,225.00	0.00	0.00	30,000.00	0.00	7,947.03 3,813.70		
597.536.000.943.000 597.536.000.955.000	EQUIPMENT RENTAL INSURANCE & BONDS	12,100.00	0.00 0.00	0.00 0.00	15,225.00 12,100.00	0.00 0.00	8,085.00		
	INCOLUMCE & DOUDD	12,100.00	0.00	0.00	12,100.00	0.00	0,000.00		
Total Dept 536.000 - W.	ATER SYSTEM OPERATIONS & MAINTENANCE	1,149,112.00	0.00	0.00	1,149,112.00	0.00	901,398.77		
Dept 536.599 - WATER S	YSTEM ADMINISTRATION								
597.536.599.750.000	ADMIN SUPPLIES/POSTAGE/COPIES	500.00	0.00	0.00	500.00	0.00	370.26		
597.536.599.801.000	PROFESSIONAL & CONTRACTED SERVICES	10,105.00	0.00	0.00	10,105.00	0.00	6,656.00		
597.536.599.801.003	CONTRACT SVS - ALMA ENGINEERING	550.00	0.00	0.00	550.00	0.00	290.15		
597.536.599.801.005	CONTRACT SVS - ST LOUIS ADMIN PERSONN	31,080.00	0.00	0.00	31,080.00	0.00	6,130.75		
597.536.599.801.006	CONTRACT SVS - ST LOUIS ACCOUNTING AL	14,210.00	1,184.17	1,184.17	13,025.83	8.33	13,533.00		
Total Dept 536.599 - W.	- ATER SYSTEM ADMINISTRATION	56,445.00	1,184.17	1,184.17	55,260.83	2.10	26,980.16		
Dept 536.904 - DEPRECI	ATION								
597.536.904.968.000	DEPRECIATION EXPENSE	925,000.00	0.00	0.00	925,000.00	0.00	0.00		
Total Dept 536.904 - D	- EPRECIATION	925,000.00	0.00	0.00	925,000.00	0.00	0.00		

#### REVENUE AND EXPENDITURE REPORT FOR CITY OF ST. LOUIS

Page: 2/2

#### PERIOD ENDING 07/31/2023

#### GRATIOT AREA WATER AUTHORITY

MONTHLY STATEMENTS ARE CASH BASIS

				ACTIVITY FOR			
GL NUMBER	DESCRIPTION	2023-24 AMENDED BUDGET	YTD BALANCE 07/31/2023	MONTH 07/31/23	AVAILABLE BALANCE	% BDGT USED	END BALANCE 06/30/2023
Expenditures	AREA WATER AUTHORITY						
Dept 901.000 - CAPI 597.901.000.977.000		563,500.00	0.00	0.00	563,500.00	0.00	0.00
Total Dept 901.000	- CAPITAL OUTLAY	563,500.00	0.00	0.00	563,500.00	0.00	0.00
TOTAL EXPENDITURES		2,694,057.00	1,184.17	1,184.17	2,692,872.83	0.04	928,378.93
Fund 597 - GRATIOT	AREA WATER AUTHORITY:						
TOTAL REVENUES TOTAL EXPENDITURES		4,914,540.00 2,694,057.00	0.00 1,184.17	0.00 1,184.17	4,914,540.00 2,692,872.83	0.00 0.04	1,831,880.69 928,378.93
NET OF REVENUES & E	XPENDITURES	2,220,483.00	(1,184.17)	(1,184.17)	2,221,667.17	0.05	903,501.76

Note: Most July transactions are for June services, and have been recognized in the 6/30/2023 accounting period. Other year end balance adjustments have not yet been made so 6/30/2023 is a mix of cash and accrual transactions on this report and have not been fully converted to accrual accounting for the audit presentation.

Fund 597 GRATIOT AREA WATER AUTHORITY

GL Number		Description	ORITY PERIOD ENDED 08/31/2022	PERIOD ENDED 08/31/2023
	sets ***	6/30/2023 Year End adjustments have no		
ASSETS 597.000.000.00	01 001		E1E 201 00	810,404.77
597.000.000.04		OPERATING CASH - (COM) MISC ACCOUNTS RECEIVABLE - MR/YE	515,291.80 165,053.05	1,095.00
597.000.000.11		INVENTORY	21,798.48	21,798.48
597.000.000.12		PREPAID EXPENSES	0.00	6,050.00
597.000.000.19	94.000	ADVANCE TO ALMA	40,000.00	40,000.00
	ASSETS		742,143.33	879,348.25
	MENT RESERVE		261 202 04	
597.000.000.00 597.000.000.01		SAVINGS-EQUIP REPLACEMENT (COM) INVEST-MICLASS-EQUIP REPLACEMENT	261,302.84 3,088,284.34	35,302.84 3,834,146.24
	REPLACEMENT	RESERVES	3,349,587.18	3,869,449.08
FIXED A	SSETS			
597.000.000.13	30.000	LAND	280,175.87	280,175.87
597.000.000.13		LAND IMPROVEMENTS	647,635.74	647,635.74
597.000.000.13		ACCUM. DEPR LAND IMPROVEMENTS	(152,558.60)	(152,558.60)
597.000.000.13 597.000.000.13		BUILDINGS + ADDITIONS/IMPROVEMENTS ACCMU DEPRECIATION - BUILDING	15,476,983.65 (3,868,711.97)	15,476,983.65 (3,868,711.97)
597.000.000.14		MACHINERY & EQUIPMENT	3,232,880.42	3,232,880.42
597.000.000.14		ACCUM DEPREC - MACHINERY & EQUIPMENT	(1,987,527.72)	(1,987,527.72)
597.000.000.15		WATER SYSTEM	6,621,170.16	6,621,170.16
597.000.000.15	53.000	ACCUM DEPR - WATER SYSTEM	(857,753.61)	(857,753.61)
	FIXED ASSETS	3	19,392,293.94	19,392,293.94
	Total Assets	3	23,484,024.45	24,141,091.27
*** Lia	abilities ***			
LIABILI	TIES			
597.000.000.20	02.000	ACCOUNTS PAYABLE	11,440.24	(61,613.38)
	LIABILITIES		11,440.24	(61,613.38)
	Total Liabil	lities	11,440.24	(61,613.38)
				(01) 010.000
*** Fun	nd Balance **	*		
RETAINE	D EARNINGS			
RETAINE 597.000.000.39 597.000.000.39	91.000	NP-INVESTMENT IN CAPITAL ASSETS NET POSITION- UNRESTRICTED	19,392,293.94 3,782,995.62	19,392,293.94 3,782,995.62
597.000.000.39	91.000	NET POSITION- UNRESTRICTED	19,392,293.94 3,782,995.62 23,175,289.56	
597.000.000.39	91.000 99.000	NET POSITION- UNRESTRICTED	3,782,995.62	3,782,995.62 23,175,289.56
597.000.000.39 597.000.000.39	91.000 99.000 RETAINED EAF <b>Total Fund F</b>	NET POSITION- UNRESTRICTED RNINGS Balance	3,782,995.62 23,175,289.56 <b>23,175,289.56</b>	3,782,995.62 23,175,289.56 <b>23,175,289.56</b>
597.000.000.39 597.000.000.39	91.000 99.000 RETAINED EAF Total Fund F Beginning Fu	NET POSITION- UNRESTRICTED RNINGS Balance und Balance	3,782,995.62 23,175,289.56	3,782,995.62 23,175,289.56 23,175,289.56 23,175,289.56 23,175,289.56
597.000.000.39 597.000.000.39	91.000 99.000 RETAINED EAF Total Fund F Beginning Fu Net of Reven	NET POSITION- UNRESTRICTED RNINGS Balance	3,782,995.62 23,175,289.56 <b>23,175,289.56</b>	3,782,995.62 23,175,289.56 <b>23,175,289.56</b>
597.000.000.39 597.000.000.39	91.000 99.000 RETAINED EAF Total Fund F Beginning Fu Net of Rever *22-23 End F	NET POSITION- UNRESTRICTED RNINGS Balance and Balance bues VS Expenditures - 22-23	3,782,995.62 23,175,289.56 23,175,289.56 23,175,289.56	3,782,995.62 23,175,289.56 23,175,289.56 23,175,289.56 23,175,289.56 872,180.14 155,234.95
597.000.000.39 597.000.000.39	91.000 99.000 RETAINED EAF Total Fund F Beginning Fu Net of Rever *22-23 End F Net of Rever Ending Fund	NET POSITION- UNRESTRICTED RNINGS Balance and Balance bues VS Expenditures - 22-23 FB/23-24 Beg FB bues VS Expenditures - Current Year	3,782,995.62 23,175,289.56 23,175,289.56 23,175,289.56 23,175,289.56	3,782,995.62 23,175,289.56 23,175,289.56 23,175,289.56 23,175,289.56 872,180.14

\* Year Not Closed

Page: 1/2

#### PERIOD ENDING 08/31/2023

#### GRATIOT AREA WATER AUTHORITY

MONTHLY STATEMENTS ARE CASH BASIS

	ONTHLY STATEMENTS ARE CASH BASIS						
1	2023-24 AMENDED BUDGET	YTD BALANCE 08/31/2023	ACTIVITY FOR MONTH 08/31/23	AVAILABLE BALANCE	% BDGT USED	END BALANCE 06/30/2023	
ITY							
NS & MAINTENANCE							
Γ	12,500.00	0.00	0.00	12,500.00	0.00	5,375.00	
SERVICES	17,000.00	1,170.45	0.45	15,829.55	6.89	20,220.00	
SALES	1,781,040.00	165,854.51	0.00	1,615,185.49	9.31	1,647,311.65	
WATER SALES	4,000.00	0.00	0.00	4,000.00	0.00	5,617.00	
EVENUE	100,000.00	18,448.39	0.00	81,551.61	18.45	149,276.56	
DUS REVENUE	0.00	0.00	0.00	0.00	0.00	4,080.48	
- ERATIONS & MAINTENANCE	1,914,540.00	185,473.35	0.45	1,729,066.65	9.69	1,831,880.69	
FRIBUTIONS - CAPITAL	3,000,000.00	0.00	0.00	3,000,000.00	0.00	0.00	
	0,000,000.00	0.00	0.00	0,000,000.00	0.00	0.00	
	3,000,000.00	0.00	0.00	3,000,000.00	0.00	0.00	
	4,914,540.00	185,473.35	0.45	4,729,066.65	3.77	1,831,880.69	
NS & MAINTENANCE							
SUPPLIES	41,700.00	5,170.51	5,170.51	36,529.49	12.40	41,608.06	
CHEMICALS	398,022.00	13,354.62	13,354.62	384,667.38	3.36	239,132.22	
FUEL	500.00	0.00	0.00	500.00	0.00	492.08	
TOOLS & SMALL EQUIPMENT	3,000.00	72.87	72.87	2,927.13	2.43	1,935.05	
AL & CONTRACTED SERVICES	15,000.00	406.35	406.35	14,593.65	2.71	14,100.95	
F SVS - WELLHEAD PROTECTION	12,500.00	0.00	0.00	12,500.00	0.00	12,250.00	
/S - ALMA WATER DEPT PERSONI	379,100.00	0.00	0.00	379,100.00	0.00	341,455.59	
SVS - PW PERSONNEL	14,640.00	0.00	0.00	14,640.00	0.00	14,430.83	
AND COMMUNICATIONS	2,625.00	0.00	0.00	2,625.00	0.00	1,503.12	
	224,700.00	7,325.41	7,325.41	217,374.59 28,459.70	3.26	242,829.79	
MAINTENANCE RENTAL	30,000.00 15,225.00	1,540.30 0.00	1,540.30 0.00	15,225.00	5.13 0.00	7,947.03 4,265.05	
& BONDS	12,100.00	0.00	0.00	12,100.00	0.00	8,085.00	
-							
ERATIONS & MAINTENANCE	1,149,112.00	27,870.06	27,870.06	1,121,241.94	2.43	930,034.77	
RATION							
LIES/POSTAGE/COPIES	500.00	0.00	0.00	500.00	0.00	370.26	
AL & CONTRACTED SERVICES	10,105.00	0.00	0.00	10,105.00	0.00	6,656.00	
/S - ALMA ENGINEERING	550.00	0.00	0.00	550.00	0.00	290.15	
/S - ALMA ACCOUNTING ALLOCA'	0.00	0.00	0.00	0.00	0.00	41.45	
/S - ST LOUIS ADMIN PERSONN	31,080.00	0.00	0.00	31,080.00	0.00	8,774.92	
/S - ST LOUIS ACCOUNTING AL:	14,210.00	2,368.34	1,184.17	11,841.66	16.67	13,533.00	
MINISTRATION	56,445.00	2,368.34	1,184.17	54,076.66	4.20	29,665.78	
DN EXPENSE	925,000 00	0 00	0 00	925.000 00	0.00	0.00	
JS - 9 JS - 9 MINIS	ST LOUIS ADMIN PERSONNI ST LOUIS ACCOUNTING AL: TRATION	ST LOUIS ADMIN PERSONNI 31,080.00 ST LOUIS ACCOUNTING AL: 14,210.00 TRATION 56,445.00	ST LOUIS ADMIN PERSONNI       31,080.00       0.00         ST LOUIS ACCOUNTING AL:       14,210.00       2,368.34         TRATION       56,445.00       2,368.34	ST LOUIS ADMIN PERSONNI       31,080.00       0.00       0.00         ST LOUIS ACCOUNTING AL:       14,210.00       2,368.34       1,184.17         TRATION       56,445.00       2,368.34       1,184.17	ST LOUIS ADMIN PERSONNI       31,080.00       0.00       0.00       31,080.00         ST LOUIS ACCOUNTING AL:       14,210.00       2,368.34       1,184.17       11,841.66         TRATION       56,445.00       2,368.34       1,184.17       54,076.66	ST LOUIS ADMIN PERSONNI       31,080.00       0.00       0.00       31,080.00       0.00         ST LOUIS ACCOUNTING AL:       14,210.00       2,368.34       1,184.17       11,841.66       16.67         TRATION       56,445.00       2,368.34       1,184.17       54,076.66       4.20	

#### REVENUE AND EXPENDITURE REPORT FOR CITY OF ST. LOUIS

Page: 2/2

#### PERIOD ENDING 08/31/2023

#### GRATIOT AREA WATER AUTHORITY

#### MONTHLY STATEMENTS ARE CASH BASIS

				ACTIVITY FOR			
GL NUMBER	DESCRIPTION	2023-24 Amended Budget	YTD BALANCE 08/31/2023	MONTH 08/31/23	AVAILABLE BALANCE	% BDGT USED	END BALANCE 06/30/2023
Fund 597 - GRATIOT Expenditures Total Dept 536.904	AREA WATER AUTHORITY - DEPRECIATION	925,000.00	0.00	0.00	925,000.00	0.00	0.00
Dept 901.000 - CAPI 597.901.000.977.000		563,500.00	0.00	0.00	563,500.00	0.00	0.00
Total Dept 901.000	- CAPITAL OUTLAY	563,500.00	0.00	0.00	563,500.00	0.00	0.00
TOTAL EXPENDITURES		2,694,057.00	30,238.40	29,054.23	2,663,818.60	1.12	959,700.55
Fund 597 - GRATIOT TOTAL REVENUES TOTAL EXPENDITURES	AREA WATER AUTHORITY:	4,914,540.00 2,694,057.00	185,473.35 30,238.40	0.45 29,054.23	4,729,066.65 2,663,818.60	3.77 1.12	1,831,880.69 959,700.55
NET OF REVENUES & E	EXPENDITURES	2,220,483.00	155,234.95	(29,053.78)	2,065,248.05	6.99	872,180.14

6/30/2023 Year End adjustments have not yet been posted.

Fund 597 GRATIOT AREA WATER AUTHORITY

	Fund 597 GRATIOT AREA WATER AUT	PERIOD ENDED	PERIOD ENDEI
GL Number	Description	10/31/2022	10/31/2023
*** Assets **	*		
ASSETS 597.000.000.001.001	OPERATING CASH - (COM)	417,164.26	497,516.74
597.000.000.040.001	MISC ACCOUNTS RECEIVABLE - MR/YE	128,873.60	64,079.54
597.000.000.110.000 597.000.000.194.000	INVENTORY ADVANCE TO ALMA	21,798.48 40,000.00	44,023.11 40,000.00
ASSETS		607,836.34	645,619.39
REPLACEMENT R	ESERVES		
597.000.000.002.000 597.000.000.017.000	SAVINGS-EQUIP REPLACEMENT (COM) INVEST-MICLASS-EQUIP REPLACEMENT	35,302.84 3,503,398.76	255,686.88 4,120,208.62
REPLAC	EMENT RESERVES	3,538,701.60	4,375,895.50
FIXED ASSETS 597.000.000.130.000	LAND	280,175.87	280,175.87
597.000.000.132.000	LAND IMPROVEMENTS	647,635.74	647,635.74
597.000.000.133.000	ACCUM. DEPR LAND IMPROVEMENTS	(152,558.60)	(188,295.53)
597.000.000.136.000 597.000.000.137.000	BUILDINGS + ADDITIONS/IMPROVEMENTS ACCMU DEPRECIATION - BUILDING	15,476,983.65 (3,868,711.97)	15,476,983.65 (4,291,608.78)
597.000.000.140.000	MACHINERY & EQUIPMENT	3,232,880.42	3,232,880.42
597.000.000.141.000	ACCUM DEPREC - MACHINERY & EQUIPMENT	(1,987,527.72)	(2,214,464.90
597.000.000.152.000 597.000.000.153.000	WATER SYSTEM ACCUM DEPR - WATER SYSTEM	6,621,170.16 (857,753.61)	6,621,170.16 (1,023,282.88
FIXED		19,392,293.94	18,541,193.75
Total	Assets	23,538,831.88	23,562,708.64
*** Liabiliti	2S ***		
LIABILITIES 597.000.000.202.000	ACCOUNTS PAYABLE	(122,715.64)	(2,939.11)
LIABIL	ITIES	(122,715.64)	(2,939.11)
Total	Liabilities	(122,715.64)	(2,939.11)
*** Fund Bala	nce ***		
RETAINED EARN	TNGS		
	INGS NP-INVESTMENT IN CAPITAL ASSETS NET POSITION- UNRESTRICTED	19,392,293.94 3,782,995.62	18,541,193.75 4,634,095.81
597.000.000.391.000 597.000.000.399.000	NP-INVESTMENT IN CAPITAL ASSETS		4,634,095.81
597.000.000.391.000 597.000.000.399.000 RETAIN	NP-INVESTMENT IN CAPITAL ASSETS NET POSITION- UNRESTRICTED	3,782,995.62	4,634,095.81
597.000.000.391.000 597.000.000.399.000 RETAIN <b>Total</b>	NP-INVESTMENT IN CAPITAL ASSETS NET POSITION- UNRESTRICTED ED EARNINGS	3,782,995.62	4,634,095.81
597.000.000.391.000 597.000.000.399.000 RETAIN <b>Total</b> Beginn Net of	NP-INVESTMENT IN CAPITAL ASSETS NET POSITION- UNRESTRICTED ED EARNINGS Fund Balance ing Fund Balance Revenues VS Expenditures - 22-23	3,782,995.62 23,175,289.56 23,175,289.56 23,175,289.56	4,634,095.81 23,175,289.56 23,175,289.56 23,175,289.56
597.000.000.391.000 597.000.000.399.000 RETAIN <b>Total</b> Beginn Net of *22-23	NP-INVESTMENT IN CAPITAL ASSETS NET POSITION- UNRESTRICTED ED EARNINGS Fund Balance ing Fund Balance Revenues VS Expenditures - 22-23 End FB/23-24 Beg FB	3,782,995.62 23,175,289.56 23,175,289.56 23,175,289.56 23,175,289.56	4,634,095.81 23,175,289.56 23,175,289.56 23,175,289.56 23,175,289.56 12,344.81
597.000.000.391.000 597.000.000.399.000 RETAIN Total Beginn Net of *22-23 Net of	NP-INVESTMENT IN CAPITAL ASSETS NET POSITION- UNRESTRICTED ED EARNINGS Fund Balance ing Fund Balance Revenues VS Expenditures - 22-23	3,782,995.62 23,175,289.56 23,175,289.56 23,175,289.56	4,634,095.81 23,175,289.56 23,175,289.56

\* Year Not Closed

Page: 1/2

#### PERIOD ENDING 10/31/2023

#### GRATIOT AREA WATER AUTHORITY

MONTHLY STATEMENTS ARE CASH BASIS

	MON	VIHLI STATEMENTS ARE CASH BASIS					
GL NUMBER	DESCRIPTION	2023-24 Amended budget	YTD BALANCE 10/31/2023	ACTIVITY FOR MONTH 10/31/23	AVAILABLE BALANCE	% BDGT USED	END BALANCE 06/30/2023
Fund 597 - GRATIOT ARE	Α ΜΑΤΈΡ ΑΙΙΤΗΟΡΙΤΎ						
Revenues	A WATER AUTHORITI						
	YSTEM OPERATIONS & MAINTENANCE						
597.536.000.540.000	STATE GRANT	12,500.00	0.00	0.00	12,500.00	0.00	6,125.00
597.536.000.626.000	CHARGE FOR SERVICES	17,000.00	4,680.45	0.00	12,319.55	27.53	20,220.00
597.536.000.642.000	BULK WATER SALES	1,781,040.00	465,849.87	0.00	1,315,190.13	26.16	1,647,311.65
597.536.000.642.001	NONMETERED WATER SALES	4,000.00	0.00	0.00	4,000.00	0.00	5,617.00
597.536.000.665.000	INTEREST REVENUE	100,000.00	57,681.02	0.00	42,318.98	57.68	149,276.56
597.536.000.684.000	MISCELLANEOUS REVENUE	0.00	0.00	0.00	0.00	0.00	2,085.48
Total Dept 536.000 - W.	ATER SYSTEM OPERATIONS & MAINTENANCE	1,914,540.00	528,211.34	0.00	1,386,328.66	27.59	1,830,635.69
Dept 998.000 - EQUITY	TRANSFER						
597.998.000.581.000	MEMBER CONTRIBUTIONS - CAPITAL	3,000,000.00	0.00	0.00	3,000,000.00	0.00	0.00
Total Dept 998.000 - E	QUITY TRANSFER -	3,000,000.00	0.00	0.00	3,000,000.00	0.00	0.00
TOTAL REVENUES	-	4,914,540.00	528,211.34	0.00	4,386,328.66	10.75	1,830,635.69
Expenditures							
-	YSTEM OPERATIONS & MAINTENANCE				00 055 54		
597.536.000.750.000	MATERIALS & SUPPLIES	41,700.00	9,424.49	3,003.78	32,275.51	22.60	41,608.06
597.536.000.750.001	SUPPLIES - CHEMICALS	398,022.00 500.00	67,055.34 0.00	13,442.40 0.00	330,966.66 500.00	16.85 0.00	214,912.59 492.08
597.536.000.750.002 597.536.000.750.003	SUPPLIES - FUEL	3,000.00	290.64	93.97	2,709.36	9.69	1,935.05
597.536.000.801.000	SUPPLIES - TOOLS & SMALL EQUIPMENT PROFESSIONAL & CONTRACTED SERVICES	15,000.00	2,025.90	665.55	12,974.10	13.51	14,100.95
	01 PROF & CONT SVS - WELLHEAD PROTECTION	12,500.00	0.00	0.00	12,500.00	0.00	12,250.00
597.536.000.801.001	CONTRACT SVS - ALMA WATER DEPT PERSON	379,100.00	0.00	0.00	379,100.00	0.00	372,487.84
597.536.000.801.002	CONTRACTED SVS - PW PERSONNEL	14,640.00	0.00	0.00	14,640.00	0.00	8,303.11
597.536.000.850.000	TECHNOLOGY AND COMMUNICATIONS	2,625.00	0.00	0.00	2,625.00	0.00	1,622.69
597.536.000.920.000	UTILITIES	224,700.00	53,021.45	15,439.53	171,678.55	23.60	242,829.79
597.536.000.930.000	REPAIRS & MAINTENANCE	30,000.00	4,488.99	1,881.04	25,511.01	14.96	7,947.03
597.536.000.943.000	EQUIPMENT RENTAL	15,225.00	0.00	0.00	15,225.00	0.00	11,232.82
597.536.000.955.000	INSURANCE & BONDS	12,100.00	9,075.00	0.00	3,025.00	75.00	7,720.00
Total Dept 536.000 - W.	ATER SYSTEM OPERATIONS & MAINTENANCE	1,149,112.00	145,381.81	34,526.27	1,003,730.19	12.65	937,442.01
Dept 536.599 - WATER S	YSTEM ADMINISTRATION						
597.536.599.750.000	ADMIN SUPPLIES/POSTAGE/COPIES	500.00	79.47	79.47	420.53	15.89	370.26
597.536.599.801.000	PROFESSIONAL & CONTRACTED SERVICES	10,105.00	0.00	0.00	10,105.00	0.00	6,656.00
597.536.599.801.003	CONTRACT SVS - ALMA ENGINEERING	550.00	0.00	0.00	550.00	0.00	414.50
597.536.599.801.005	CONTRACT SVS - ST LOUIS ADMIN PERSONN	31,080.00	0.00	0.00	31,080.00	0.00	8,774.92
597.536.599.801.006	CONTRACT SVS - ST LOUIS ACCOUNTING AL:	14,210.00	4,736.68	0.00	9,473.32	33.33	13,533.00
Total Dept 536.599 - W.	ATER SYSTEM ADMINISTRATION	56,445.00	4,816.15	79.47	51,628.85	8.53	29,748.68
Dept 536.904 - DEPRECI	λΨΙΟΝ						
597.536.904.968.000	DEPRECIATION EXPENSE	925,000.00	0.00	0.00	925,000.00	0.00	851,100.19
Total Dept 536.904 - D	EPRECIATION -	925,000.00	0.00	0.00	925,000.00	0.00	851,100.19
<u> </u>					,		

#### REVENUE AND EXPENDITURE REPORT FOR CITY OF ST. LOUIS

Page: 2/2

#### PERIOD ENDING 10/31/2023

#### GRATIOT AREA WATER AUTHORITY

MONTHLY STATEMENTS ARE CASH BASIS

				ACTIVITY FOR			
GL NUMBER	DESCRIPTION	2023-24 Amended budget	YTD BALANCE 10/31/2023	MONTH 10/31/23	AVAILABLE BALANCE	% BDGT USED	END BALANCE 06/30/2023
Expenditures	AREA WATER AUTHORITY						
Dept 901.000 - CAPI 597.901.000.977.000		563,500.00	0.00	0.00	563,500.00	0.00	0.00
Total Dept 901.000	- CAPITAL OUTLAY	563,500.00	0.00	0.00	563,500.00	0.00	0.00
TOTAL EXPENDITURES		2,694,057.00	150,197.96	34,605.74	2,543,859.04	5.58	1,818,290.88
	AREA WATER AUTHORITY:						
TOTAL REVENUES TOTAL EXPENDITURES		4,914,540.00 2,694,057.00	528,211.34 150,197.96	0.00 34,605.74	4,386,328.66 2,543,859.04	10.75 5.58	1,830,635.69 1,818,290.88
NET OF REVENUES & F		2,220,483.00	378,013.38	(34,605.74)	1,842,469.62	17.02	12,344.81

11/07/2023 08:05 AM User: BOBBIE

DB: St Louis

## CHECK DISBURSEMENT REPORT FOR CITY OF ST LOUIS

Page 1/6

	CHECK	DATE	FROM	07/01/2023	-	10/31/2023		
			Ba	anks: 0597				
ce	Payee			Description			GL #	

Check Date	Bank	Check #	Invoice	Payee	Description	GL #	Amount
07/13/2023	0597	3123	23-0002919	CITY OF ST LOUIS	POSTAGE REIMBURSEMENT 04/28/23-06/	2597.536.599.750.000	58.08
		3123	23-0002906		ACCOUNT PROCESSING FEE- JULY 2023	597.536.599.801.006	1,184.17
							1,242.25
07/13/2023	0597	3124	601013329618	CONSUMERS ENERGY	ENERGY CHARGES- ELETRIC- 915 RIVER	RV 597.536.000.920.000	3,118.02
		3124	203321765672		ENERGY CHARGES- GAS- 915 RIVERVIEW	597.536.000.920.000	16.00
		3124	201452953888		ENERGY CHARGES- GAS- 5098 N LUCE F	RD597.536.000.920.000	16.00
		3124	206791991479		ENERGY CHARGES- GAS- 110 N LINCOLN	1 597.536.000.920.000	16.00
		3124	203499756400		ENERGY CHARGES- ELECTRIC-WELL 1- 1	1597.536.000.920.000	1,582.31
		3124	203321767488		ENERGY CHARGES- ELECTRIC- 1869 W (	CH 597.536.000.920.000	390.35
		3124	202698823639		ENERGY CHARGES- ELECTRIC- 2075 MIC	CH 597.536.000.920.000	271.93
		3124	206969805770		ENERGY CHARGES- ELECTRIC- 200 N LI	N 597.536.000.920.000	10,734.18
		3124	203677764116		ENERGY CHARGES- ELECTRIC- 4613 W V	A597.536.000.920.000	2,284.88
							18,429.67
07/13/2023	0597	3125	WW043317	FERGUSON ENTERPRISES LL(	C TOTAL CHLORINE REAGENT	597.536.000.750.000	452.90
07/13/2023	0597	3126	9742106637	GRAINGER INC	EYE WASH PRESERVATIVE X 5	597.536.000.750.000	32.35
07/13/2023	0597	3127	475699	HAVILAND PRODUCTS	TECHNICAL GRADE LIQUID SULFURIC AC	CI 597.536.000.750.001	1,343.20
07/13/2023	0597	3128	0098163-IN	LIBERTY PROCESS EQUIPMEN	NIMONO PUMP STATOR	597.536.000.930.000	698.35
07/13/2023	0597	3129	133020824	SUMMIT COMPANIES	FIRE EXTINGUISHER TESTING, SERVICE	597.536.000.801.000	645.75
07/27/2023	0597	3130	A514291	ALMA BOLT COMPANY	SAW WHEELS/ GRINDING WHEELS	597.536.000.750.003	56.88
07/27/2023	0597	3131	94846870	CARMEUSE	WATER GRADE MESH- 1/2 X #10	597.536.000.750.001	12,778.71
07/27/2023	0597	3132	44940	CEC CONTROLS COMPANY	ALARM TESTING	597.536.000.801.000	575.00
07/27/2023	0597	3133	23-0002956	CITY OF ST LOUIS	GAWA ACCOUNT PROCESSING- AUGUST 20	2597.536.599.801.006	1,184.17
07/27/2023	0597	3134	206347208457	CONSUMERS ENERGY	ENERGY CHARGES- ELECTRIC- 4613 W V	7A597.536.000.920.000	215.00
07/27/2023	0597	3135	WW043176	FERGUSON ENTERPRISES LLC	C HARDNESS BUFFER SOLUTION/ EDTA TIN	R597.536.000.750.000	365.10
07/27/2023	0597	3136	9757818605	GRAINGER INC	PIPE HANDLE/STRAP WRENCH/HEX PIPE	₩597.536.000.750.003	365.19
07/27/2023	0597	3137	871085610	KONE CHICAGO	WATER PLANT MAINTENANCE PERIOD 07/	0597.536.000.801.000	181.35
07/27/2023	0597	3138	489344	NORTH CENTRAL LABORATOR:	IIBROMCRESOL GREEN-METHYL RED INDICA	T597.536.000.750.000	147.17
08/11/2023	0597	3139	1708319923006	ADVANCE AUTO PARTS	DIEHARD PLATINUM BATTERIES	597.536.000.930.000	324.26
08/11/2023	0597	3140	C343728	ALMA HARDWARE	GARDEN HOSE ADJUSTABLE TRIGGER NO2	z597.536.000.750.003	15.99
08/11/2023	0597	3141	94860075	CARMEUSE	WATER GRADE MESH- 1/2 X #10 MESH	597.536.000.750.001	13,354.62
08/11/2023	0597	3142 3142	201719964140 201719964141	CONSUMERS ENERGY	ENERGY CHARGES- ELECTRIC & GAS- 10 ENERGY CHARGES- GAS- 200 N LINCOLM		61.66 16.82

11/07/2023 08:05 AM User: BOBBIE DB: St Louis

### CHECK DISBURSEMENT REPORT FOR CITY OF ST LOUIS

CHECK DATE FROM 07/01/2023 - 10/31/2023

Banks: 0597

Check Date	Bank	Check #	Invoice	Payee	anks: 0597 Description	GL #	Amount
	Dalik			Iayee			
		3142	201719961836		ENERGY CHARGES- ELECTRIC- 622 S L		2,130.34
		3142 3142	201719961837 205012626936		ENERGY CHARGES- ELECTRIC & GAS- 5 ENERGY CHARGES- ELECTRIC- 915 RIV.		2,150.33 718.76
		3142	201808962013		ENERGY CHARGES- GAS- 915 RIVERVIE		14.48
		3142	201808982013		ENERGY CHARGES- GAS- 5098 N LUCE		14.48
		3142	202876846883		ENERGY CHARGES- ELECTRIC- 110 N L		1,335.57
		3142	202431915044		ENERGY CHARGES- GAS- 110 N LINCOL		4.84
		3142	201986961882		ENERGY CHARGES- ELECTRIC- 1869 W		420.83
		3142	201364042634		ENERGY CHARGES- ELECTRIC- 2075 MI		242.30
							7,110.41
08/11/2023	0597	3143	302885-0	DBI BUSINESS INTERIORS	TRASH BAGS/ XEROX TONER/ TOILET T	IS597.536.000.750.000	138.01
08/11/2023	0597	3144	3134063097	IDEXX DISTRIBUTION INC.	COLISURE- E COLI TESTS	597.536.000.750.000	4,305.70
08/11/2023	0597	3145	4032-237904	PARAGON LABORATORIES, I	N(EPA METALS/ VOLATILE ORGANIC COMP	OU597.536.000.801.000	225.00
08/11/2023	0597	3146	1200	PRECISION WELD AND FAB	LISODA ASH CRUSHER UNIT W/ POWDER C	OA597.536.000.930.000	1,216.04
08/11/2023	0597	3147	129182	SCOTLAND OIL COMPANY, IN	C DIESEL ENGINE OIL- PHILLIPS 66 15	W4597.536.000.750.000	233.70
08/11/2023	0597	3148	INV00081995	USA BLUE BOOK	CONDUCTIVITY SOLUTIONS & TRACEABL	E 597.536.000.750.000	128.00
08/29/2023	0597	3149	A519463	ABC FASTENER GROUP, INC	. CYLINDER RADIUS CARBIDE BUR/ PIPE	LI597.536.000.750.003	61.76
08/29/2023	0597	3150	1708321957633	ADVANCE AUTO PARTS	GENERATOR #10- HEATER HOSES/ HEAT	ER597.536.000.930.000	22.03
08/29/2023	0597	3151	71036	ALEXANDER CHEMICAL CORP	OFHYDROFLUOROSILICIC ACID- 550LB DR	UM597.536.000.750.001	1,210.00
		3151	71036		FUEL SURCHARGE	597.536.000.750.001	75.00
							1,285.00
08/29/2023	0597	3152	2111/8	ALMA ACE HARDWARE	IMPACT DRILL BIT	597.536.000.750.003	22.99
08/29/2023	0597	3153	A76067	ALMA HARDWARE	UPS SHIPPING CHARGES	597.536.000.750.000	13.13
08/29/2023	0597	3154	8014	BIOLOGICAL RESEARCH SOL	UJANALYSIS OF REAGENT FOR BACTERIAL	S597.536.000.801.000	36.00
08/29/2023	0597	3155	94879668	CARMEUSE	WATER GRADE MESH- 1/2 X #10 MESH	597.536.000.750.001	15,135.00
08/29/2023	0597	3156	23-0004275	CITY OF ALMA	WATER PRODUCTION SALARIES	597.536.000.801.001	18,948.47
		3156	23-0004275		WATER PRODUCTION FRINGES	597.536.000.801.001	7,018.08
		3156	23-0004275		UNIFORM RENTAL	597.536.000.801.001	111.55
		3156	23-0004275		PW LABOR/EQ	597.536.000.801.002	1,904.30
		3156	23-0004275		COMMUNICATIONS	597.536.000.850.000	202.25
		3156	23-0004275		WATER EQUIPMENT RENTAL	597.536.000.943.000	451.35
		3156	23-0004275		ENGINEERING ALLOCATION	597.536.599.801.004	41.45

Page	3/6
------	-----

11/07/2023 08:05 AM User: BOBBIE

DB: St Louis

#### CHECK DISBURSEMENT REPORT FOR CITY OF ST LOUIS CHECK DATE FROM 07/01/2023 - 10/31/2023

Banks: 0597

		inks: 0597	De				
Amoun	GL #	Description	Payee	Invoice	Check #	Bank	Check Date
2,644.17	5/30597.536.599.801.005	ST LOUIS ADMIN TIME- 01/01/23-0	CITY OF ST LOUIS	23-0002998	3157	0597	08/29/2023
1,184.17	23 597.536.599.801.006	GAWA ACCOUNT PROCESSING- SEPT 2		23-0002990	3157		
3,828.34							
579.67	V VA597.536.000.920.000	ENERGY CHARGES- ELECTRIC- 4613	CONSUMERS ENERGY	207147213476	3158	0597	08/29/2023
10,606.11	LIN597.536.000.920.000	ENERGY CHARGES- ELECTRIC- 200 N		206703081794	3158		
209.52	N RD597.536.000.920.000	ENERGY CHARGES- 4613 W VAN BURE		203321830321	3158		
2,011.30	540597.536.000.920.000	ENERGY CHARGES- GAS & ELECTRIC-		205368601234	3158		
1,597.89	LIN597.536.000.920.000	ENERGY CHARGES- ELECTRIC- 622 S		205368601233	3158		
58.68	101597.536.000.920.000	ENERGY CHARGES- GAS & ELECTRIC-		205190644280	3158		
16.13	DLN 597.536.000.920.000	ENERGY CHARGES- GAS- 200 N LINC		205190644281	3158		
15,079.30							
349.99	597.536.000.750.000	BLACK PHASER TONER	DBI BUSINESS INTERIORS	302885-1	3159	0597	08/29/2023
107.20	G/ H597.536.000.750.000	HEATER HOSE/ BARBED HOSE FITTIN	GRAINGER INC	9797203958	3160	0597	08/29/2023
24.63	ICAL 597.536.000.750.000	CHEMICAL RESISTANT GLOVES/ CHEM		9805858421	3160		
180.85	597.536.000.930.000	STAINLESS STEEL UTILITY PUMP		9797203941	3160		
312.68							
12,568.98	597.536.000.750.001	SODA ASH DENSE- 23.19/TONS	HAVILAND PRODUCTS	480290	3161	0597	08/29/2023
1,343.20	597.536.000.750.001	SULFURIC ACID- 3680LBS		480759	3161		
(235.00)	597.536.000.750.001	CREDIT- DEPOSIT RETURN		480322	3161		
13,677.18							
358.89	597.536.000.930.000	IGALVANIZED BULK PIPE	ITHACA MANUFACTURING CO	026431	3162	0597	08/29/2023
10,161.14	GA597.536.000.750.001	HYPOCHLORITE SOLUTION X 4669 X	JONES CHEMICALS, INC.	920325	3163	0597	08/29/2023
39.05	597.536.000.750.003	LENOX VARIABLE BIT	MEDLER ELECTRIC COMPANY	\$5250726.001	3164	0597	08/29/2023
250.00	7/01597.536.000.955.000	NRETENTION FUND INSTALLMENT #2 0	MICHIGAN MUNICIPAL RISK	2023 RETENTION	3165	0597	08/29/2023
2,775.00	0016597.536.000.955.000	GEN FUND INSTALL #2- POLICY #MC	2	2023 INSTALL #	3165		
3,025.00							
20.00	1ENT 597.536.000.930.000	BLACK IN-STOCK VINYL- LAB EQUIE	MID MICHIGAN UPHOLSTERY	18703	3166	0597	08/29/2023
31.60	597.536.000.930.000	LABOR		18703	3166		
51.60							
318.00	CEL597.536.000.801.000	YYEARLY ALARM MONITORING/ YEARLY	MID-MICHIGAN SECURITY S	17292	3167	0597	08/29/2023
66.20	PHA 597.536.000.750.000	HLITER P-31, PHOSPHATE BUFFER (A	NORTH CENTRAL LABORATOR:	490688	3168	0597	08/29/2023
125.77		3 X LITER P-31, PHOSPHGATE BUFF		490817	3168		

191.97

Page 4/6

11/07/2023 08:05 AM

User: BOBBIE DB: St Louis

#### CHECK DISBURSEMENT REPORT FOR CITY OF ST LOUIS

CHECK DATE FROM 07/01/2023 - 10/31/2023

		nks: 0597	Da				
Amou	GL #	Description	Рауее	Invoice	Check #	Bank	Check Date
288.50	AS KW597.536.000.750.000	E. COLI KWIK-STICKS/ PSEUDOMON	USA BLUE BOOK	INV00092238	3169	0597	08/29/2023
15.98	597.536.000.750.000	10FT HDMI CABLE	AMAZON CAPITAL SERVICES	1CCQ-LHLT-DJVF	3170	0597	09/14/2023
17,373.74	597.536.000.801.001	WATER PROD SALARIES	CITY OF ALMA	23-0004390	3171	0597	09/14/2023
6,970.90	597.536.000.801.001	WATER PROD FRINGES		23-0004390	3171		
158.98	597.536.000.801.001	UNIFORM RENTAL		23-0004390	3171		
6,528.63	597.536.000.801.001	PAYROLL/HEALTH/OTHER		23-0004390	3171		
679.72	597.536.000.801.002	PW LABOR/EQ		23-0004390	3171		
119.5	597.536.000.850.000	COMMUNICATIONS		23-0004390	3171		
201.78	597.536.000.943.000	WATER EQUIP RENTAL		23-0004390	3171		
41.45	597.536.599.801.003	ENGINEERING ALLOCATION		23-0004390	3171		
32,074.7							
1,184.17	2023 597.536.599.801.006	GAWA ACCT PROCESSING- OCTOBER	CITY OF ST LOUIS	23-0003028	3172	0597	09/14/2023
406.10	W CH597.536.000.920.000	ENERGY CHARGES- ELECTRIC- 1869	CONSUMERS ENERGY	206347277797	3173	0597	09/14/2023
1.40	COLN 597.536.000.920.000	ENERGY CHARGES- GAS- 110 N LIN		201186143063	3173		
1.40	VIEW 597.536.000.920.000	ENERGY CHARGES- GAS- 915 RIVER		206347276007	3173		
636.7	N LIN597.536.000.920.000	ENERGY CHARGES- ELECTRIC- 110		203143877697	3173		
2,253.8	RIVER597.536.000.920.000	ENERGY CHARGES- ELECTRIC- 915		205546582938	3173		
257.88	MICH597.536.000.920.000	ENERGY CHARGES- ELECTRIC- 2075		201542036122	3173		
1,865.3	W VA597.536.000.920.000	ENERGY CHARGES- ELECTRIC- 4613		203410878371	3173		
9,754.4	N LIN597.536.000.920.000	ENERGY CHARGES- ELECTRIC- 200		206347285472	3173		
15,177.23							
258.80	597.536.000.750.000	TOTAL CHLORINE REAGENT X 4	FERGUSON ENTERPRISES LLC	WW045860	3174	0597	09/14/2023
299.34	R 597.536.000.930.000	FREIGHT ELEVATOR REPAIRS- LABO	KONE CHICAGO	1158585269	3175	0597	09/14/2023
154.94	T SWI597.536.000.930.000	FREIGHT ELEVATOR REPAIRS- LIMI		1158585269	3175		
454.28							
600.00	597.536.000.801.000	OSHA INSPECTION & PM ALL UNITS	STAR CRANE & HOIST- EAST	0005175-IN	3176	0597	09/14/2023
19.99	597.536.000.750.000	BRASS BALL VALVE- GAWA	ALMA ACE HARDWARE	2194/8	3177	0597	09/28/2023
23.9	GAWA 597.536.000.750.000	HDMI CABLE ADAPTER/ SHIPPING-	AMAZON CAPITAL SERVICES	146Y-64HL-6QX7	3178	0597	09/28/2023
(15.98	597.536.000.750.000	CREDIT MEMO- 10FT HDMI CABLE		16N7-WVR7-441V	3178		
7.9							
532.79	597.536.000.750.000	(LEAD & LITHIUM BATTERIES- GAWA	BATTERIES PLUS BULBS #12	P65398426	3179	0597	09/28/2023
218.14	WELL597.536.000.920.000	ELECTRIC- 4613 W VAN BUREN RD-	CONSUMERS ENERGY	204122797368	3180	0597	09/28/2023
1,643.6	LL 8-597.536.000.920.000	ELECTRIC- 622 S LINCOLN ST- WE		207147271214	3180		
355.22	- WEL597.536.000.920.000	ELECTRIC & GAS- 5400 N LUCE RI		207147271215	3180		
43.7	TTON-507 536 000 020 000	ELECTRIC & GAS- RIVER PUMP STA		206703149644	3180		

User: BOBBI DB: St Loui					DM 07/01/2023 - 10/31/2023 Banks: 0597		2490 0,0
Check Date	Bank	Check #	Invoice	Payee	Description	GL #	Amount
		3180	206703149645		GAS- WATER PLANT- 200 N LIN	COLN AVE 597.536.000.920.000	2.23
							2,263.00
09/28/2023	0597	3181	WW045869	FERGUSON ENTERPRISES	LLC ERIOCHROME BLACK T INDICATO	R- GAWA 597.536.000.750.000	42.95
09/28/2023	0597	3182	492442	NORTH CENTRAL LABORAT	ORIHDPD INDICATOR SOLUTION & TE	ST TUBE 597.536.000.750.000	99.89
09/28/2023	0597	3183	0009060-IN	STAR CRANE & HOIST- E	AST HOIST/BUDGIT HAND CHAIN REP.	AIRS- GA597.536.000.930.000	1,134.00
10/13/2023	0597	3184	A509451	ABC FASTENER GROUP, I	NC. HEX CAP SCREWS/ HEX NUTS/ F	LAT WASH597.536.000.750.000	4.86
10/13/2023	0597	3185	C346601	ALMA HARDWARE	FACIAL TISSUE/ GLOVES/ NOZZ	LES/ TOI597.536.000.750.000	58.66
		3185	C346601		FACIAL TISSUE/ GLOVES/ NOZZ	LES/ TOI597.536.000.750.003	23.98
10/13/2023	0597	3186	C346227	ALMA HARDWARE	SHOP TOWELS- GAWA	597.536.000.750.000	15.99
10/13/2023	0597	3187	B355163	ALMA HARDWARE	BRASS NIPPLES/ BRASS HEX BU	SHINGS- 597.536.000.750.000	43.93
10/13/2023	0597	3188	94902943	CARMEUSE	WATER GRADE MESH- GAWA	597.536.000.750.001	13,442.40
10/13/2023	0597	3189	23-000307	CITY OF ST LOUIS	POSTAGE REIMBURSEMENT- 07/0	1/23-09/597.536.599.750.000	79.47
10/13/2023	0597	3190	201631068211	CONSUMERS ENERGY	ENERGY CHARGES- GAS- 915 RI	VERVIEW 597.536.000.920.000	16.00
10/13/2023	0597	3191	201542079797	CONSUMERS ENERGY	ENERGY CHARGES- ELECTRIC- 1	10 N LIN597.536.000.920.000	1,205.18
10/13/2023	0597	3192	203410914279	CONSUMERS ENERGY	ENERGY CHARGES- GAS- 110 N	LINCOLN 597.536.000.920.000	16.00
10/13/2023	0597	3193	205724601211	CONSUMERS ENERGY	ENERGY CHARGES- ELECTRIC- 1	869 W CH597.536.000.920.000	380.31
10/13/2023	0597	3194	205546628192	CONSUMERS ENERGY	ENERGY CHARGES- ELECTRIC- 2	075 MICH597.536.000.920.000	251.91
10/13/2023	0597	3195	206881015357	CONSUMERS ENERGY	ENERGY CHARGES- ELECTRIC- W	ELL 10- 597.536.000.920.000	1,479.43
10/13/2023	0597	3196	207147282627	CONSUMERS ENERGY	ENERGY CHARGES- ELECTRIC- M	UNICIPAL597.536.000.920.000	7,553.58
10/13/2023	0597	3197	206703162799	CONSUMERS ENERGY	ENERGY CHARGES- ELECTRIC- W	ELL 7- 9597.536.000.920.000	2,025.36
10/13/2023	0597	3198	601013424629	CONSUMERS ENERGY	ENERGY CHARGES- ELEC & GAS-	5098 N 597.536.000.920.000	148.60
10/13/2023	0597	3199	601013424628	CONSUMERS ENERGY	ENERGY CHARGES- ELEC & GAS-	5098 N 597.536.000.920.000	64.54
10/13/2023	0597	3200	601013424627	CONSUMERS ENERGY	ENERGY CHARGES- ELEC & GAS-	5098 N 597.536.000.920.000	35.62
10/13/2023	0597	3201	022173/5	FAMILY FARM & HOME	CLAMP TOOL/ ADAPTERS/ CINCH	CLAMP/ 597.536.000.750.000	44.96
		3201	022173/5		CLAMP TOOL/ ADAPTERS/ CINCH	CLAMP/ 597.536.000.750.003	69.99
							114.95
10/13/2023	0597	3202	022256/5	FAMILY FARM & HOME	HOSE CLAMPS- GAWA	597.536.000.750.000	11.96
10/13/2023	0597	3203	WW047065	FERGUSON ENTERPRISES	LLC TOTAL CHLORINE REAGENT X 2-	GAWA 597.536.000.750.000	129.40

11/07/2023 08:05 AM User: BOBBIE

## CHECK DISBURSEMENT REPORT FOR CITY OF ST LOUIS

Page 5/6

11/07/2023 08:05 AM

User: BOBBIE DB: St Louis

#### CHECK DISBURSEMENT REPORT FOR CITY OF ST LOUIS

CHECK DATE FROM 07/01/2023 - 10/31/2023

Page 6/6

Banks: 0597

Amour	GL #	Banks: 0597 Description	Payee	Invoice	Check #	Bank	DB: St Louis Check Date
510 64				0107540	2204	05.07	0 /1 2 /2022
512.64	- 6597.536.000.930.000	338(RUBBER FLAPPER SWING CHECK VALVE-	FERGUSON WATERWORKS #	0187540	3204	0597	.0/13/2023
126.88	597.536.000.750.000	FILTER DISKS FOR PIPET- GAWA	GRAINGER INC	9858219158	3205	0597	.0/13/2023
54.23	597.536.000.750.000	BRASS BALL VALVES/ V-BELTS- GAWA	GRAINGER INC	9851112913	3206	0597	.0/13/2023
280.96	G- 597.536.000.750.000	C. 150 SBST- 200PK VESSELS/ SHIPPING	IDEXX DISTRIBUTION IN	3137560166	3207	0597	.0/13/2023
181.35	)/0597.536.000.801.000	WATER PLANT MAINTENANCE PERIOD 1(	KONE	871164605	3208	0597	0/13/2023
1,220.11	TTI597.536.000.750.000	C(STOCK REPLACEMENT PARTS- PIPE FI	MCMASTER - CARR SUPPI	15407018	3209	0597	.0/13/2023
111.74	ARD 597.536.000.750.000	DRIFSODIUM HYDROXIDE/ FLUORIDE STAND	NORTH CENTRAL LABORAT	493640	3210	0597	.0/13/2023
484.20	ROT597.536.000.801.000	WS MICRO PRESENCE/ABSENCE & HETE	PHENOVA	197715	3211	0597	.0/13/2023
196.49	597.536.000.750.000	COFUNION ADAPTERS/ SHIPPING- GAWA	UNITED STATES PLASTIC	7173080	3212	0597	0/13/2023
399.35	597.536.000.930.000	WIDE RANGE COUPLINGS- GAWA	USA BLUE BOOK	INV00115274	3213	0597	.0/13/2023
(164.95	597.536.000.930.000	WIDE RANGE COUPLING- GAWA		SCN008646	3213		
234.40							
194.11	L- 597.536.000.920.000	ENERGY CHARGES- ELECTRIC- WELL 1	CONSUMERS ENERGY	201987069873	3214	0597	0/26/2023
2,745.00	DN-597.536.000.930.000	LL(GENERATOR/ATS SERVICE & INSPECTIO	TOTAL ENERGY SYSTEMS,	INV106095	3215	0597	0/26/2023
246,009.83		TOTAL OF 93 CHECKS	TOTAL - ALL FUNDS				
						ALS	GL TOTA
		10,056.91	& SUPPLIES	MATERIALS	00	.750.00	597.536.000
		81,177.25	- CHEMICALS	SUPPLIES -	01	.750.00	597.536.000
			- TOOLS & SMALL EQUID				597.536.000
			NAL & CONTRACTED SERV				597.536.000
			SVS - ALMA WATER DEP				597.536.000
		2,584.02	) SVS - PW PERSONNEL				597.536.000
		321.82	AND COMMUNICATIONS	UTILITIES			597.536.000 597.536.000
		71,645.23 7,932.34	MAINTENANCE				597.536.000
		653.13		EQUIPMENT			597.536.000
		3,025.00		INSURANCE			597.536.000
		137.55	PLIES/POSTAGE/COPIES				597.536.599
			SVS - ALMA ENGINEERIN				597.536.599
			SVS - ALMA ACCOUNTING				597.536.599
		2,644.17	SVS - ST LOUIS ADMIN				597.536.599
		TING 4,736.68			16	801 00	597.536.599
		11NG 4,/30.00	SVS - ST LOUIS ACCOUN	CONTRACT S	00		591.550.599

Bank Check

Check Date

#### CHECK REGISTER FOR CITY OF ST LOUIS CHECK DATE FROM 07/01/2023 - 10/31/2023 GRATIOT AREA WATER AUTHORITY

Vendor Name

Vendor

Check Date	Bank	Check	Vendor	Vendor Name	Amount
Bank 0597	GAWA CHI	ECKING			
07/13/2023	0597	3123	00256	CITY OF ST LOUIS	1,242.25
07/13/2023	0597	3124	00287	CONSUMERS ENERGY	18,429.67
07/13/2023	0597	3125	05130	FERGUSON ENTERPRISES LLC #3326	452.90
07/13/2023 07/13/2023	0597 0597	3126 3127	01227 04556	GRAINGER INC HAVILAND PRODUCTS	32.35 1,343.20
07/13/2023	0597	3127	04556	LIBERTY PROCESS EQUIPMENT	1,343.20 698.35
07/13/2023	0597	3129	04454	SUMMIT COMPANIES	645.75
07/27/2023	0597	3130	04657	ALMA BOLT COMPANY	56.88
07/27/2023	0597	3131	04656	CARMEUSE	12,778.71
07/27/2023 07/27/2023	0597 0597	3132 3133	04825 00256	CEC CONTROLS COMPANY CITY OF ST LOUIS	575.00 1,184.17
07/27/2023	0597	3133	00238	CONSUMERS ENERGY	215.00
07/27/2023	0597	3135	05130	FERGUSON ENTERPRISES LLC #3326	365.10
07/27/2023	0597	3136	01227	GRAINGER INC	365.19
07/27/2023	0597	3137	04856	KONE CHICAGO	181.35
07/27/2023 08/11/2023	0597 0597	3138 3139	04946	NORTH CENTRAL LABORATORIES	147.17 324.26
08/11/2023	0597	3139	04284 00055	ADVANCE AUTO PARTS ALMA HARDWARE	15.99
08/11/2023	0597	3141	04656	ALMA HARDWARE CARMEUSE CONSUMERS ENERGY DBI BUSINESS INTERIORS IDEXX DISTRIBUTION INC. PARAGON LABORATORIES, INC PRECISION WELD AND FAB LLC SCOTLAND OIL COMPANY, INC USA BLUE BOOK ABC FASTENER GROUP, INC. ADVANCE AUTO PARTS ALEXANDER CHEMICAL CORPORATION ALMA ACE HARDWARE	13,354.62
08/11/2023	0597	3142	00287	CONSUMERS ENERGY	7,110.41
08/11/2023	0597	3143	03643	DBI BUSINESS INTERIORS	138.01
08/11/2023	0597	3144	04993	IDEXX DISTRIBUTION INC.	4,305.70
08/11/2023 08/11/2023	0597 0597	3145 3146	03595 05042	PARAGON LABORATORIES, INC	225.00 1,216.04
08/11/2023	0597	3140	01032	SCOTLAND OIL COMPANY.INC	233.70
08/11/2023	0597	3148	01197	USA BLUE BOOK	128.00
08/29/2023	0597	3149	00049	ABC FASTENER GROUP, INC.	61.76
08/29/2023	0597	3150	04284	ADVANCE AUTO PARTS	22.03
08/29/2023	0597	3151	01726	ALEXANDER CHEMICAL CORPORATION	1,285.00
08/29/2023 08/29/2023	0597 0597	3152 3153	04978 00055	ALMA ACE HARDWARE ALMA HARDWARE	22.99 13.13
08/29/2023	0597	3154	04667	BIOLOGICAL RESEARCH SOLUTIONS, INC.	36.00
08/29/2023	0597	3155	04656	CARMEUSE	15,135.00
08/29/2023	0597	3156	00245	CITY OF ALMA	28,677.45
08/29/2023	0597	3157	00256	CITY OF ST LOUIS	3,828.34
08/29/2023 08/29/2023	0597 0597	3158 3159	00287 03643	CONSUMERS ENERGY DBI BUSINESS INTERIORS	15,079.30 349.99
08/29/2023	0597	3160	01227	GRAINGER INC	312.68
08/29/2023	0597	3161	04556	HAVILAND PRODUCTS	13,677.18
08/29/2023	0597	3162	04167	ITHACA MANUFACTURING CORP	358.89
08/29/2023	0597	3163	04808	JONES CHEMICALS, INC.	10,161.14
08/29/2023	0597	3164	00679	MEDLER ELECTRIC COMPANY	39.05
08/29/2023 08/29/2023	0597 0597	3165 3166	04334 00281	MICHIGAN MUNICIPAL RISK MANAGEMENT MID MICHIGAN UPHOLSTERY	3,025.00 51.60
08/29/2023	0597	3167	00190	MID-MICHIGAN SECURITY SYSTEMS	318.00
08/29/2023	0597	3168	04946	NORTH CENTRAL LABORATORIES	191.97
08/29/2023	0597	3169	01197	USA BLUE BOOK	288.50
09/14/2023	0597	3170	04888	AMAZON CAPITAL SERVICES	15.98
09/14/2023 09/14/2023	0597 0597	3171 3172	00245 00256	CITY OF ALMA CITY OF ST LOUIS	32,074.77 1,184.17
09/14/2023	0597	3172	00238	CONSUMERS ENERGY	15,177.21
09/14/2023	0597	3174	05130	FERGUSON ENTERPRISES LLC #3326	258.80
09/14/2023	0597	3175	04856	KONE CHICAGO	454.28
09/14/2023	0597	3176	05148	STAR CRANE & HOIST- EAST/SAGINAW	600.00
09/28/2023	0597	3177	04978	ALMA ACE HARDWARE	19.99
09/28/2023 09/28/2023	0597 0597	3178 3179	04888 04537	AMAZON CAPITAL SERVICES BATTERIES PLUS BULBS #120	7.99 532.79
09/28/2023	0597	3179	00287	CONSUMERS ENERGY	2,263.00
09/28/2023	0597	3181	05130	FERGUSON ENTERPRISES LLC #3326	42.95
09/28/2023	0597	3182	04946	NORTH CENTRAL LABORATORIES	99.89
09/28/2023	0597	3183	05148	STAR CRANE & HOIST- EAST	1,134.00
10/13/2023	0597	3184	00049	ABC FASTENER GROUP, INC.	4.86
10/13/2023	0597	3185	00055	ALMA HARDWARE	82.64
10/13/2023 10/13/2023	0597 0597	3186 3187	00055 00055	ALMA HARDWARE ALMA HARDWARE	15.99 43.93
10/13/2023	0597	3188	04656	CARMEUSE	13,442.40
10/13/2023	0597	3189	00256	CITY OF ST LOUIS	79.47
10/13/2023	0597	3190	00287	CONSUMERS ENERGY	16.00
10/13/2023	0597	3191	00287	CONSUMERS ENERGY	1,205.18
10/13/2023	0597	3192	00287	CONSUMERS ENERGY	16.00
10/13/2023 10/13/2023	0597 0597	3193 3194	00287 00287	CONSUMERS ENERGY CONSUMERS ENERGY	380.31 251.91
10/13/2023	0597	3195	00287	CONSUMERS ENERGY	1,479.43
10/13/2023	0597	3196	00287	CONSUMERS ENERGY	7,553.58
10/13/2023	0597	3197	00287	CONSUMERS ENERGY	2,025.36
10/13/2023	0597	3198	00287	CONSUMERS ENERGY	148.60
10/13/2023	0597	3199	00287	CONSUMERS ENERGY	64.54
10/13/2023	0597	3200	00287	CONSUMERS ENERGY	35.62

Amount

11/07/2023 08:04 AM User: BOBBIE DB: St Louis

#### CHECK REGISTER FOR CITY OF ST LOUIS CHECK DATE FROM 07/01/2023 - 10/31/2023 GRATIOT AREA WATER AUTHORITY

Page: 2/2

Check Date	Bank	Check	Vendor	Vendor Name	Amount
10/13/2023	0597	3201	03195	FAMILY FARM & HOME	114.95
10/13/2023	0597	3202	03195	FAMILY FARM & HOME	11.96
10/13/2023	0597	3203	05130	FERGUSON ENTERPRISES LLC #3326	129.40
10/13/2023	0597	3204	05058	FERGUSON WATERWORKS #3386	512.64
10/13/2023	0597	3205	01227	GRAINGER INC	126.88
10/13/2023	0597	3206	01227	GRAINGER INC	54.23
10/13/2023	0597	3207	04993	IDEXX DISTRIBUTION INC.	280.96
10/13/2023	0597	3208	04856	KONE	181.35
10/13/2023	0597	3209	01374	MCMASTER - CARR SUPPLY COMPANY	1,220.11
10/13/2023	0597	3210	04946	NORTH CENTRAL LABORATORIES	111.74
10/13/2023	0597	3211	04169	PHENOVA	484.20
10/13/2023	0597	3212	04870	UNITED STATES PLASTIC CORP	196.49
10/13/2023	0597	3213	01197	USA BLUE BOOK	234.40
10/26/2023	0597	3214	00287	CONSUMERS ENERGY	194.11
10/26/2023	0597	3215	05190	TOTAL ENERGY SYSTEMS, LLC.	2,745.00

0597 TOTALS:

Total of 93 Checks:

Less 0 Void Checks:

Total of 93 Disbursements:

246,009.83 0.00

246,009.83